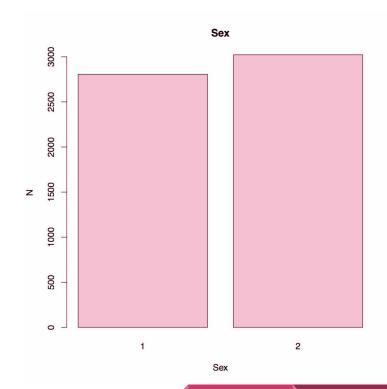
# MESA phenotypes

by Joyce Ling

#### Overview

- 5830 subjects
- Sex:
  - 2807:3023 (male:female)
  - o 48% are male
  - 52% are female



#### Overview

#### Age:

Max: 84

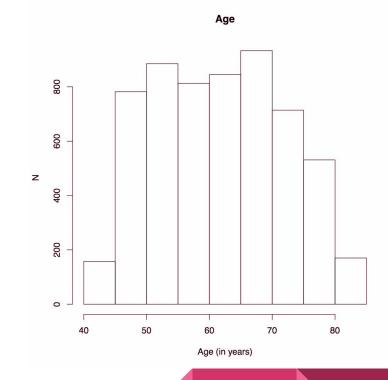
o Min: 44

Median: 62

Mode: 65

Mean: 62.22

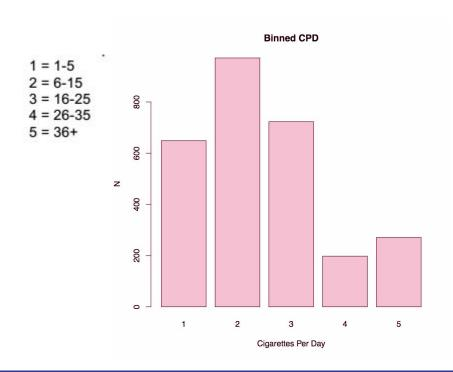
o SD: 10.28

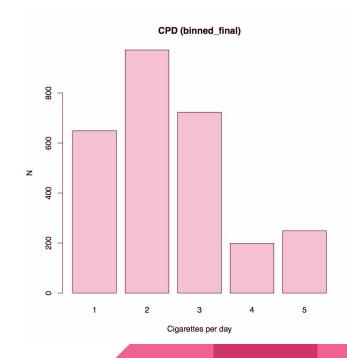


# Cigarettes per day (former/current smokers)

On average, about how many cigarettes a day do/did you smoke?

### Binned Graphs (raw & adjusted)

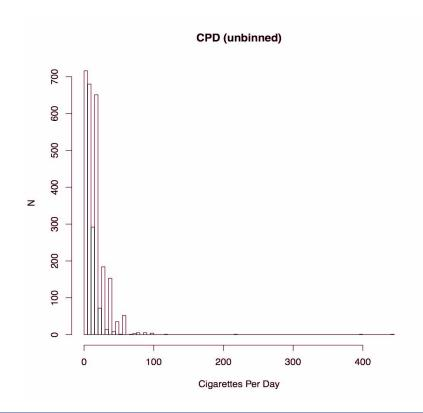


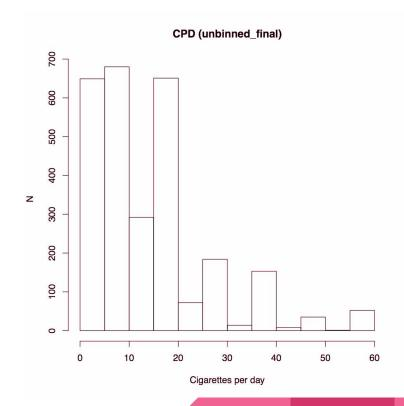


### Cigarettes per day (unbinned)

- Raw -> Adjusted
- Max: 444 -> 60
- Min: 0 -> 1
- Median: 12 -> 12
- Mode: 20 -> 20
- Mean: 16.40 -> 15.95
- SD: 17.92 -> **12.50**

### Unbinned Graphs (raw & adjusted)





# Smoking Initiation (smoker vs. nonsmoker)

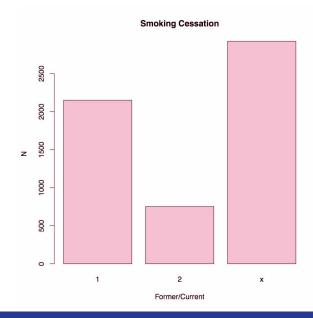
- Smokers: Current/Former/Never (computed)
  - Have you smoked 100 cigarettes in your lifetime?
  - Do you currently smoke (last 30 days)?
- Current and Former smokers both set to 2 (smoker), Never set to 1 (nonsmoker)

# Smoking Initiation (smoker vs. nonsmoker)



# Smoking Cessation (current vs. former)

- Current/Former/Never (computed)
- Current set to 2, Former set to 1, Never set to missing



#### Age of Initiation

How old were you when you first started smoking cigarettes?

# Age of Initiation (cont.) - raw

Max: 60

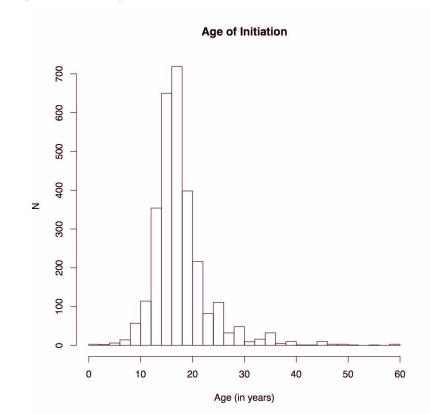
• Min: 0

Median: 17

• Mode: 18

Mean: 18.19

• SD: 5.52



# Age of Initiation (cont.) - adjusted

Max: 35

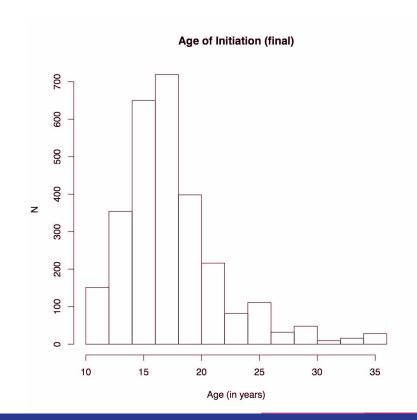
• Min: 10

Median: 17

• Mode: 18

Mean: 17.98

• SD: 4.34



#### Drinks per week

What is the usual number of drinks you have per week? (current)

### Drinks per week (cont.) - raw

Max: 64

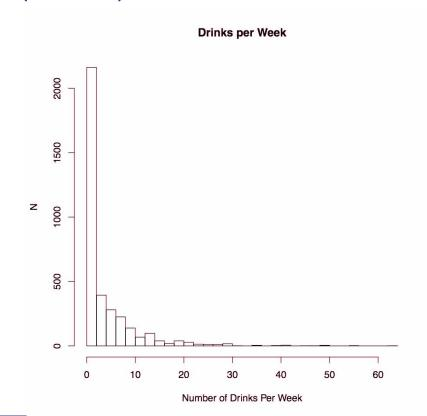
• Min: 0

Median: 1

Mode: 0

• Mean: 3.89

• SD: 6.40

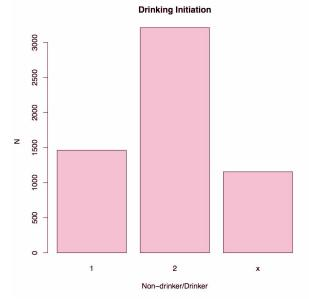


#### Drinker vs. Non-drinker

Do you presently drink alcoholic beverages?

All who answered yes coded as 2 (drinker); those who answered no coded as

1 (non-drinker)



### Binge Drinking (in lifetime drinkers)

- In the past month what is the largest number of drinks you had in one day? (current drinkers)
- 5+ drinks was coded as 2 (binge drinking) and <5 drinks coded as 1 (non-binge-drinking)</li>

# Binge Drinking (binned)

- 1 = < 5 for males, <4 for females
  - 0 3053
- 2 = >= 5 for males, >=4 for females
  - o 578
- Undefined:
  - o 2199

# Binge Drinking (cont.)

Max: 25

• Min: 0

• Median: 2

Mode: 1

Mean: 2.43

• SD: 2.64

